

DATA TOOLS FOR DEPARTMENT CHAIRS

CHAIR'S LEADERSHIP ACADEMY September 7, 2023

Janet Oh Senior Dir. IR Linda Bowen Professor and former Chair, Journalism Holli Tonyan Assoc. Dir. Academic Analytics Professor of Psychology



1

OBJECTIVES

Practice navigating to the CSUN Counts public dashboards Develop understanding of dashboards for enrollment tracking

2

3

Develop understanding of dashboards for student-centered scheduling Identify where and how to request additional data and/or support

AGENDA



GETTING STARTED	
FINDING US AND FINDING DASHBOARDS	2
TRYING IT OUT	3
FINDING HELP	4
REFLECTING	5

BEFORE WE BEGIN WE WANT TO HEAR FROM YOU!

What is one word you think of when you think of CSUN students?





Start the presentation to see live content. For screen share software, share the entire screen. Get help at pollev.com/app

When poll is active, respond at pollev.com/oir
Text OIR to 22333 once to join

How confident do you feel navigating to CSUN's dashboards?

Not at all confident

Not very confident

A little confident

Very confident






Start the presentation to see live content. For screen share software, share the entire screen. Get help at pollev.com/app

HOW CAN YOU FIND US AND OUR DASHBOARDS?

2

THREE WAYS TO FIND US



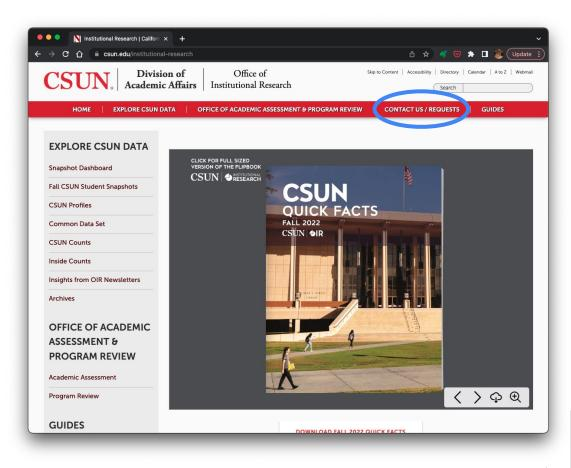
<u>CSUN home page</u> -> search for "Institutional Research" or "IR"

Google Search -> "CSUN Institutional Research"

Bookmark our web page: <u>csun.edu/institutional-research</u>

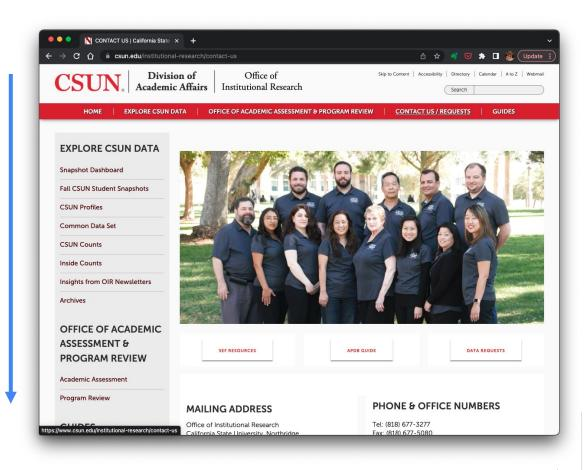
WANT TO CONTACT US?

Data consultants are here to help!



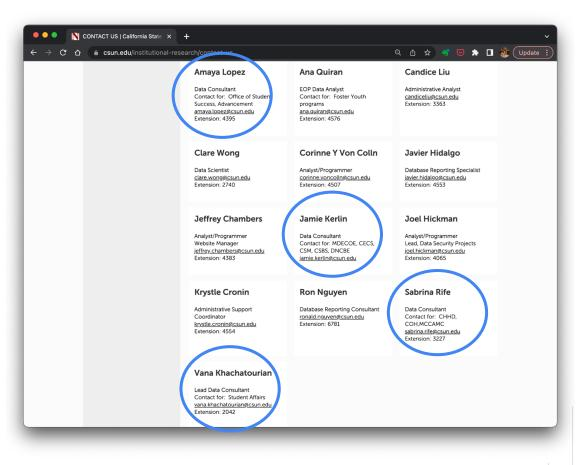
WANT TO CONTACT US?

Data consultants are here to help!



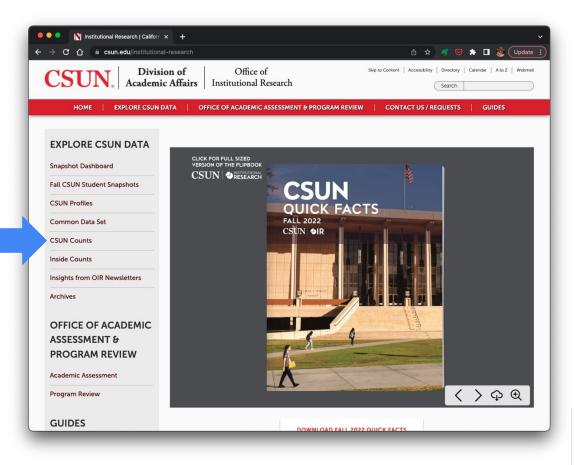
WANT TO CONTACT US?

Data consultants are here to help!



WHAT ABOUT THE DASHBOARDS?

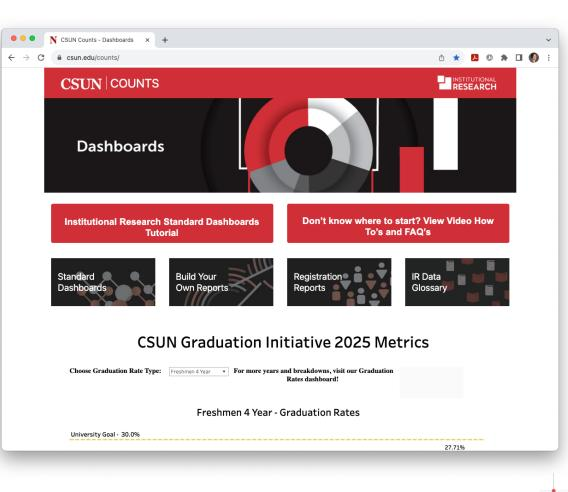
https://www.csun.edu/counts/

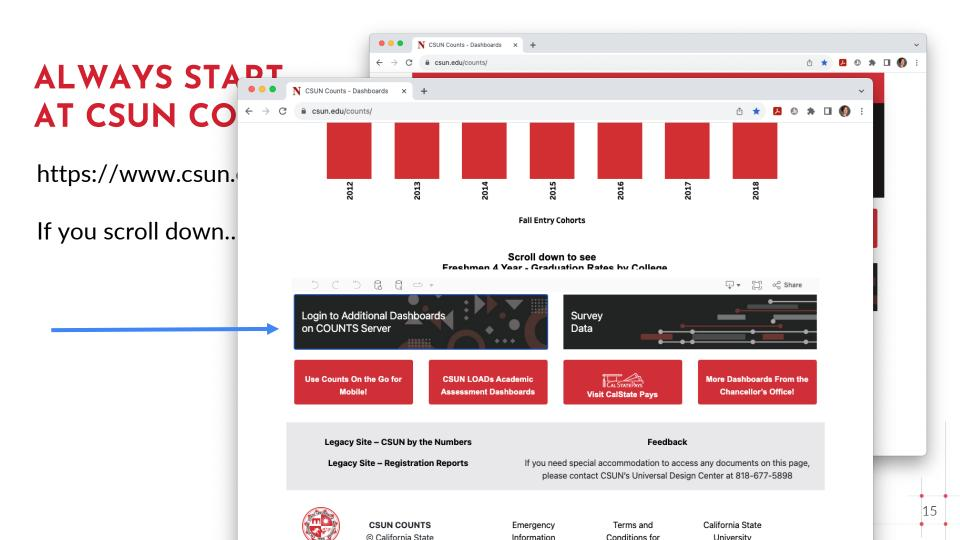


LET'S TRY IT OUT

ALWAYS START AT CSUN COUNTS

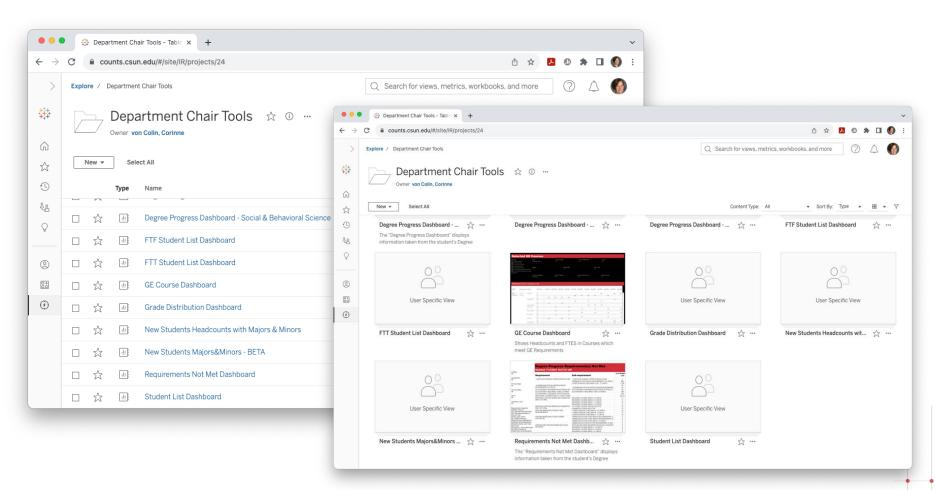
https://www.csun.edu/counts/





LOG IN, SELECT COUNTS, AND LOOK FOR **DEPARTMENT CHAIR TOOLS**

> G	🗎 cc	unts.csi	un.edu/#/site/IR/explore					← → C 🔒 counts.csun.edu	/#/site/IR/explore		ů 🖈 😕 🛽
						Q Se	arch for vie	> Explore Top-Lev	vel Projects 👻	Q Search for views, n	etrics, workbooks, and more
E	xplor	e 1	op-Level Projects 👻					New - Select All			Sort By: Name (a-z) † 🔻
	New •	Se	lect All					☆ ⊙	es 24	Additional Cool Counts Dash M	Dashboards for the Admissions Plann
		Туре	† Name	Actions	Projects	Workbooks	Views	⁴ 2			
	$\stackrel{\scriptstyle \sim}{\sim}$	þ	Academic Resources		0	3	8	× •••		•••	
	\sim		Additional CSUN Counts Dashbo		0	14	51	® •••			
	\sim	þ	Admissions Planning Tools		0	22	40	Advising Tools	☆ …	Cabinet Data Tools 🖧 …	COVID Attestation and Testing
	公		Advising Tools		0	13	31			to monitor enrollment.	
	☆		Cabinet Data Tools		0	3	7		~		
	$\stackrel{\scriptstyle\frown}{\sim}$		COVID Attestation and Testing		0	0	0				• • •
	☆	þ	CSUN Counts		0	44	137				•••
	\sim		Deans Tools		0	8	16	CSUN Counts Dashboards recreating the Numbers.	$\frac{2}{2\sqrt{3}}$	Deans Tools 🖧 …	Department Chair Tools
	☆	Þ	Department Chair Tools		0	19	47				
	☆	Þ	Department-Specific CSUN Cou		0	4	11				
_	_^_	~	DDEC		0	2	л				



WE'RE HERE TO HELP

4

Drop in for office hours



DATA & DONUTS OFFICE HOURS

In person Office Hours are held in VH 270 *10'3 and 11/7 in person hours will be held in EU 106



Scan the QR code to access the Zoom Wednesday, September 6th

Tuesday, September 12th 10 AM - 11 AM

Wednesday, September 20th 1PM - 2 PM

Tuesday, October 3rd* 10 AM - 11 AM

Wednesday, October 18th 1PM - 2 PM

Tuesday, November 7th* 10 AM - 11 AM

Wednesday, November 29th

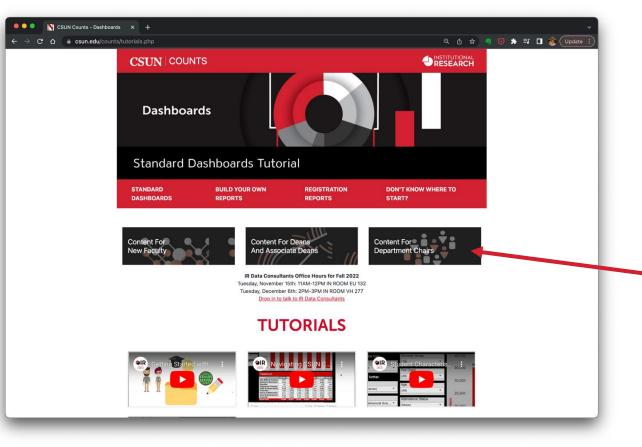


TUTORIALS AND GUIDES

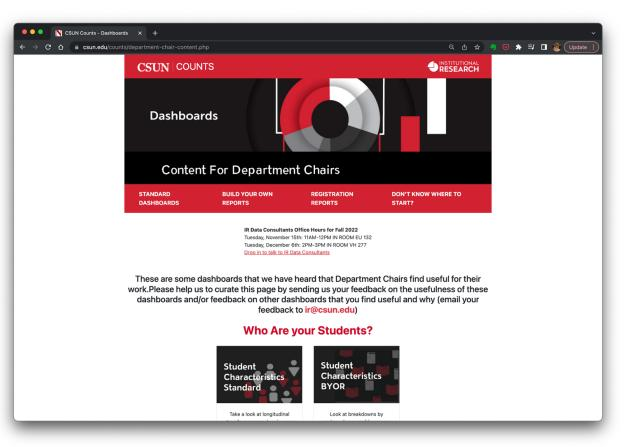
● ● ● N CSUN Counts - Dashboards ← → C ☆ ⊕ csun.edu/counts,		د د ش ★ 🍬 😇 뵭 🗊 🍇 (Update i)						
	CSUN COUNTS							
	Dashboards							
	Institutional Research Standard Dashboards Don't Tutorial	know where to start? View Video How To's and FAQ's						
	Standard Dashboards Build Your Own Reports Registrat	IR Data Glossary						
CSUN Graduation Initiative 2025 Metrics								
Choose Graduation Rate Type: For more years and breakdowns, visit our Graduation Rates dashboard! GSUN (COUNTS Rates dashboard! Graduation Rates								
	Freshmen 4 Year - Graduation Rates							
	<u></u>	24.79%						
	14.21% 14.59% 14.74%							

¹IR

FIND TUTORIALS AND GUIDES MADE FOR CHAIRS



FIND TUTORIALS AND GUIDES JUST FOR CHAIRS



HOW DID WE DO?

Scan the QR code or type the URL to complete a brief survey

OR



SCAN ME

http://bit.ly/IRatCLA2023

THANK YOU!



